



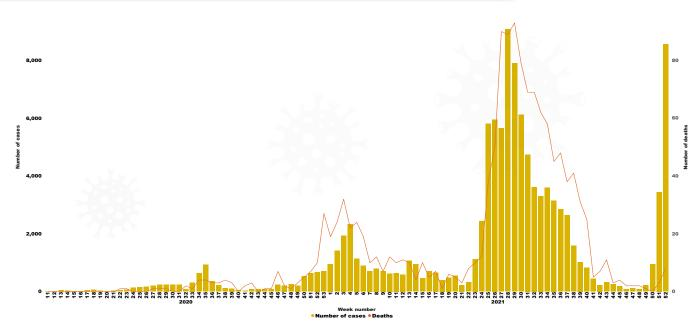
COVID19 Weekly Epidemiological Bulletin

EPI WEEK 52: From 27th December, 2021 to 2nd January, 2022

1. Epidemiological summary as of 2nd January ,2022

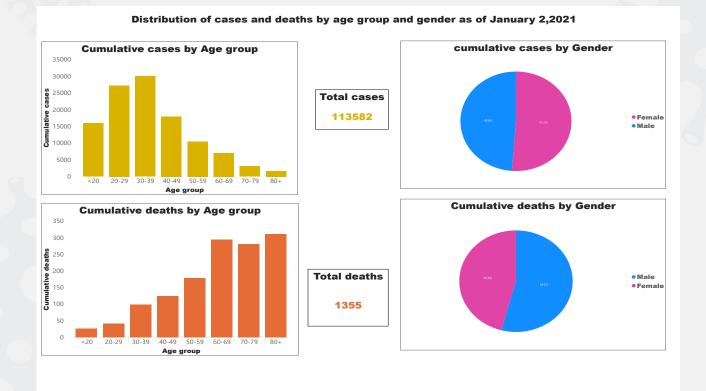
	Number of tests:	4,038,012		Active cases:	9,752
	Average tests per day:	6,118			
n	Number of positive cases:	113,582		Number of cases in critical condition:	3
	Positivity rate:	2.81%			
	Number of deaths:	1,355		Number of vaccinated p	eople
	Case fatality ratio:	1.19%		With at least one dose:	7,707,304
₽	Number of recoveries:	102,475		With two doses:	5,504,040
	Recovery rate:	90.22%		With three doses:	196,636

2. Weekly trend in number of new cases and deaths



Graph 1: Weekly trends in number of new cases and deaths

3. Distribution of cases and deaths by age group and gender.



Graph 2 Distribution of cases and deaths by age group and gender

4. Weekly summary in numbers: Comparison with the previous week

Indicator	EPI WEEK 51: From of 20 th to 26 th December 2021	EPI WEEK 52: From 27 th December,2021 to 2 nd January 2022	
Number of new tests	111,082	116,446	
New cases	3,445	8,555	
Positivity rate	3.1%	7.34%	
New deaths	3	8	
New recoveries	734	2,515	
New cases in Kigali	2,522	4,925	
New cases outside Kigali	923	3,630	
New deaths in Kigali	2	2	
New deaths outside Kigali	1	6	
Weekly Incidence rate (cases by 100,000 people)	26/100,000	66/100,000	

COVID19 Weekly Epidemiological Bulletin | 2

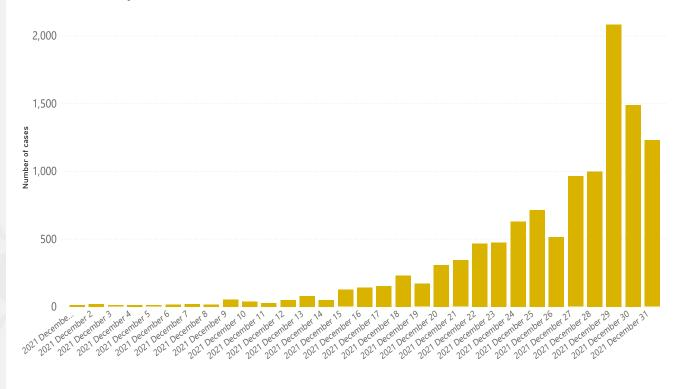


5. Weekly focus: December 2021 COVID-19 insight in Rwanda.

Contrary to November, the number of cases increased remarkably in December. The number of new cases increased from 651 in November to 11,437 in December. This is mainly due to Omicron variant of Concern that have been detected in Rwanda for the first time on 14 December 2021 in 6 persons including passengers and their contacts.

Vaccination activities are ongoing; at the end of 2021, a total of 7,705,552 had received at least one dose of COVID-19 vaccine. To mitigate the spread of COVID-19 Public Health and Social Measures (PHSMs) were strengthened currently hours of curfew were increased.

As shown in the graph 3, the number of cases gradually increased on the daily basis since the declaration of Omicron in Rwanda.

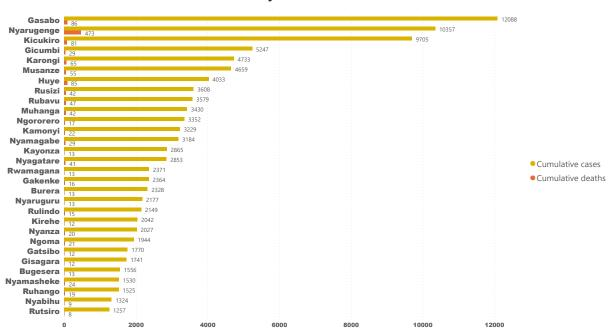


Daily trend in number of cases and deaths in December 2021

Graph 3: Daily trend in number of COVID-19 positive cases in December 2021







Cumulative number of cases and deaths by district as of December 26, 2021



COVID19 Weekly Epidemiological Bulletin | 4

